



GENERAL

Highest quality sink seamlessly fabricated of #16 (1.6mm) gauge, type 304 (18-8) nickel-bearing stainless steel. Includes LKDTS1005SS shallow drain tray. Top mount.

DESIGN FEATURES

Bowl Depth: 11" (279mm) (front bowl); 4" (102mm) (back bowl).

Coved Corners: Zero radius. Rim Height: 1" (25mm).

Finish: Exposed surfaces have a polished satin finish. Maximum Countertop Thickness: 1-1/2" (38mm).

Underside: Fully protected by heavy duty Sound Guard® undercoating designed to prevent condensation and dampen

Unique partition design accommodates select optional accessories.

EFT402211C Sink Package includes:

EFT402211 Sink LKCB1314HW Cutting Board LKLOBG3214SS Bottom Grid LKDTD1314SS Drain Trav LKDTL3085SS Drain Tray LKGT45SS Gate LK99 Drain

OTHER

Drain Opening: 3-1/2" (89mm).

NOTE: Unless otherwise specified, sink is furnished with 2 faucet holes as shown.

Sink complies with ASME A112.19.3.

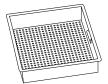
OPTIONAL ACCESSORIES*

Model Number	Description	L W [Depth/Thickness	Material	
LKCB1314HW	Cutting Board	13 ¹ / ₂	15	1	Hardwood	
		(343mm)	(381mm)	(25mm)		
LKL0BG3214SS	Bottom Grid	31	14	3/4	Stainless Steel	
		(787mm)	(356mm)	(19mm)		
LKDTS1005SS	Shallow Drain Tray	10	57/8	11/16	Stainless Steel	
(Included with sink)		(254mm)	(149mm)	(72mm)		
LKDTL3805SS	Drain Tray	207/8	57/8	3	Stainless Steel	
	_	(556mm)	(149mm)	(76mm)		
LKDTD1314SS	Drain Tray	131/2	147/8	3	Stainless Steel	
	,	(343mm)	(378mm)	(76mm)		
LKGT45SS	Gate	63/4	4	1	Stainless Steel	
		(171mm)	(102mm)	(25mm)		

^{*}Length is left to right. Width is front to back.



Model LKCB1314HW



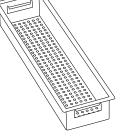
Model LKDTD1314SS



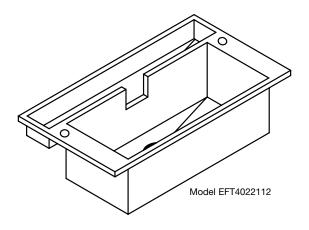
Model LKLOBG3214SS



Model LKDTS1005SS



Model LKDTL3805SS



Model LKGT45SS

In keeping with our policy of continuing product improvement, Elkay reserves the right to change product specifications without notice. Please visit elkayusa.com for most current version of Elkay product specification sheets.

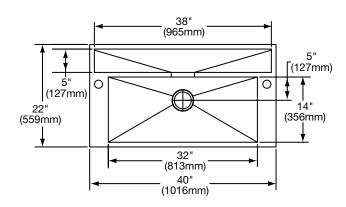
This specification describes an Elkay product with design, quality and functional benefits to the user. When making a comparison of other producers' offerings, be certain these features are not



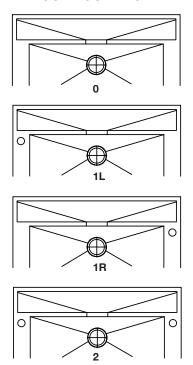
SINK DIMENSIONS*

Model	Ove	rall	Inside Front Bowl		Inside Back Bowl			Drain	Cutout in Countertop [1/2" (13mm) Corner Radius]		No. of 11/2" (38mm) Dia. Faucet	Minimum Cabinet	
Number	L	W	L	W	D	L	W	D	Opening	L	W	Holes	Size
EFT402211	40	22	32	14	11	38	5	4	3 ¹ / ₂	39 ¹ / ₈	21 ¹ / ₈	0, 1L, 1R	45
	(1016mm)	(559mm)	(813mm)	(356mm)	(279mm)	(965mm)	(127mm)	(102mm)	(89mm)	(994mm)	(537mm)	or 2	(1143mm)
EFT402211C	40	22	32	14	11	38	5	4	3 ¹ / ₂	39 ¹ / ₈	21 ¹ / ₈	0, 1L, 1R	45
	(1016mm)	(559mm)	(813mm)	(356mm)	(279mm)	(965mm)	(127mm)	(102mm)	(89mm)	(994mm)	(537mm)	or 2	(1143mm)

^{*}Length is left to right. Width is front to back.



HOLE DRILLING CONFIGURATION



Installation Profile

